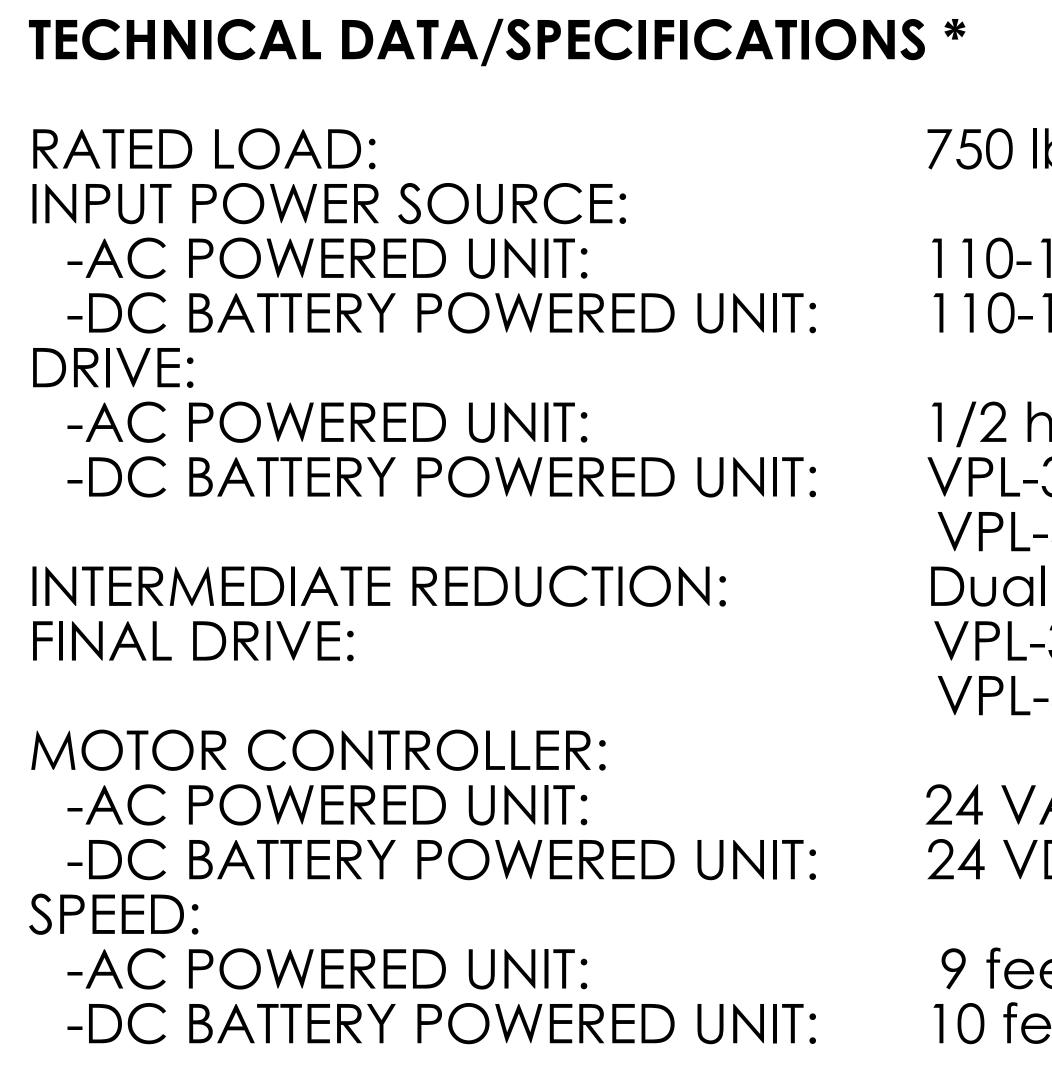
UNENCLOSED STRAIGHT-THRU PLATFORM (NO PIT)(RES) VPL-3100/VPL-3200B SERIES VERTICAL PLATFORM LIFT



PERFORMANCE STANDARDS

USA FOOD & DRUG ADMINISTRATION: CLASS II, 510(K) Exempt, File No. 890.3930, Product Code: PCE ASME A18.1 (Section 5) Safety Standards for Platform Lifts and Stairway Chairlifts * CSA B355 Lift's for Persons with Physical Disabilities (Residential Application) * CSA B44.1/ASME A17.5 Elevator and Escalator Electrical Equipment *

* For complete technical specifications and performance standards years of compliance please see: ILS-00834 "VPL-3100 Residential Vertical Platform Lift Technical Specification" ILS-00986 "VPL-3210B Residential Vertical Platform Lift Technical Specification"

ILS-01557**SHEET 1 OF 5** REV. 0 (7683)(11/03/22)(TAK)

750 lbs maximum.

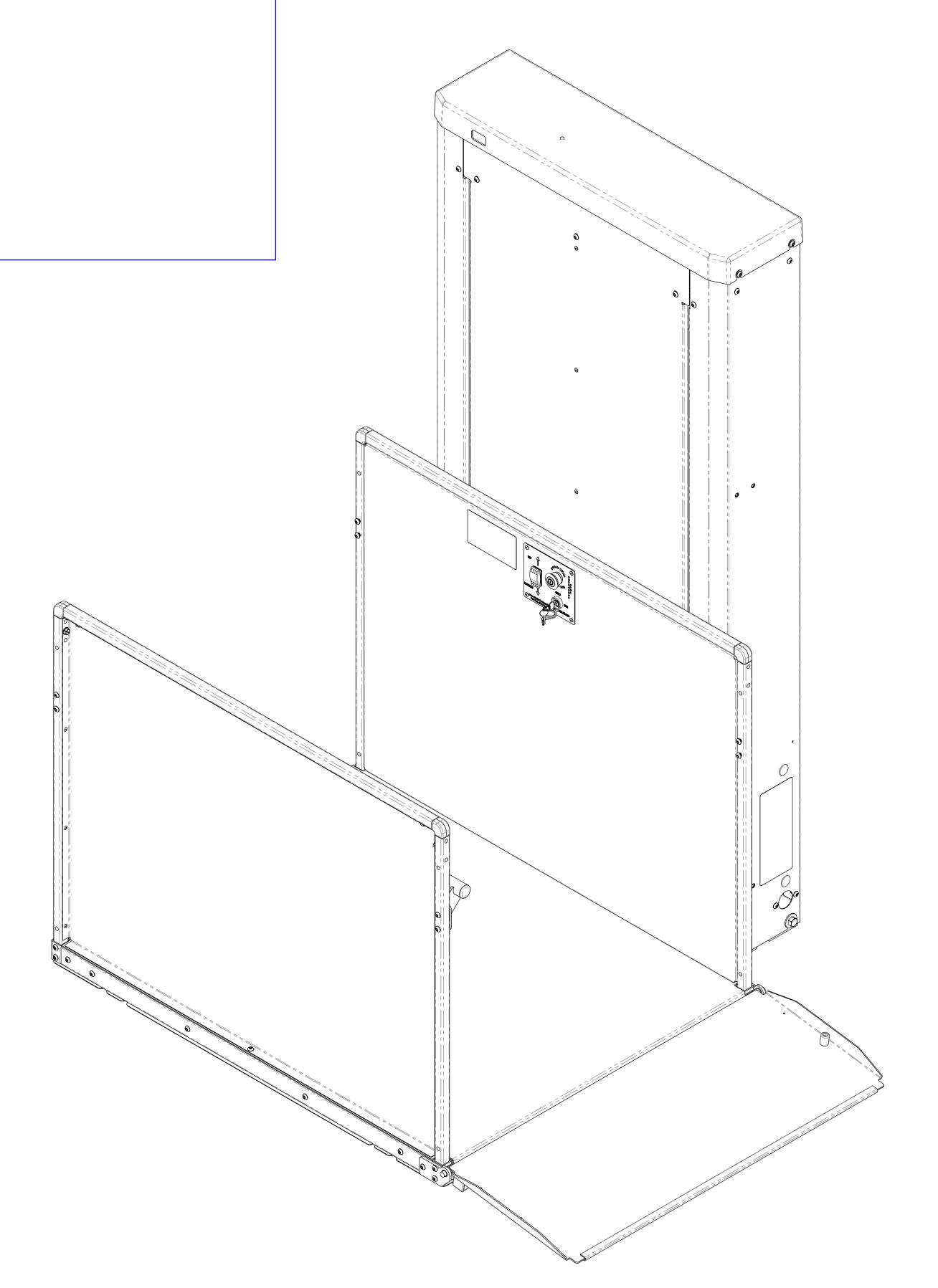
110-120 Volt 8 Amp 60 Hz dedicated service. 110-120 Volt 3 Amp 60 Hz battery charger.

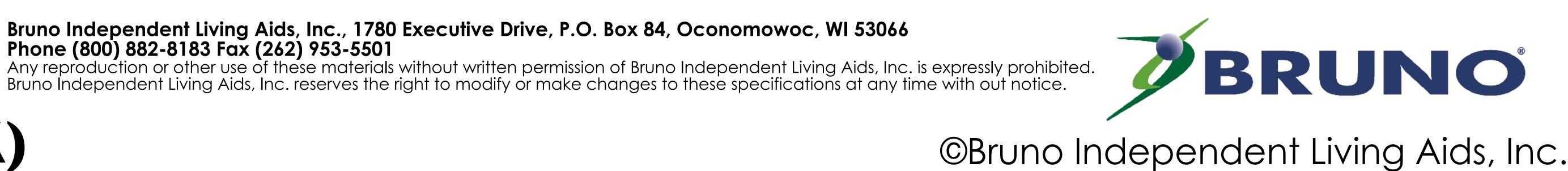
1/2 hp motor, 1750 rpm, 90 VDC, continuous duty. VPL-3100B: 1/2 hp motor, 1750 rpm, 24 VDC, continuous duty. VPL-3200B: 1 hp motor, 1750 rpm, 24 VDC, continuous duty. Dual 4L style Poly-V belts and pulleys, 3.94:1 pulley reduction. VPL-3100: 1" dia. ACME screw w/bronze nut and bronze safety back up nut. VPL-3200B: 1.25" dia. ACME screw w/bronze nut and bronze safety back up nut.

24 VAC Relay control. 24 VDC Relay control.

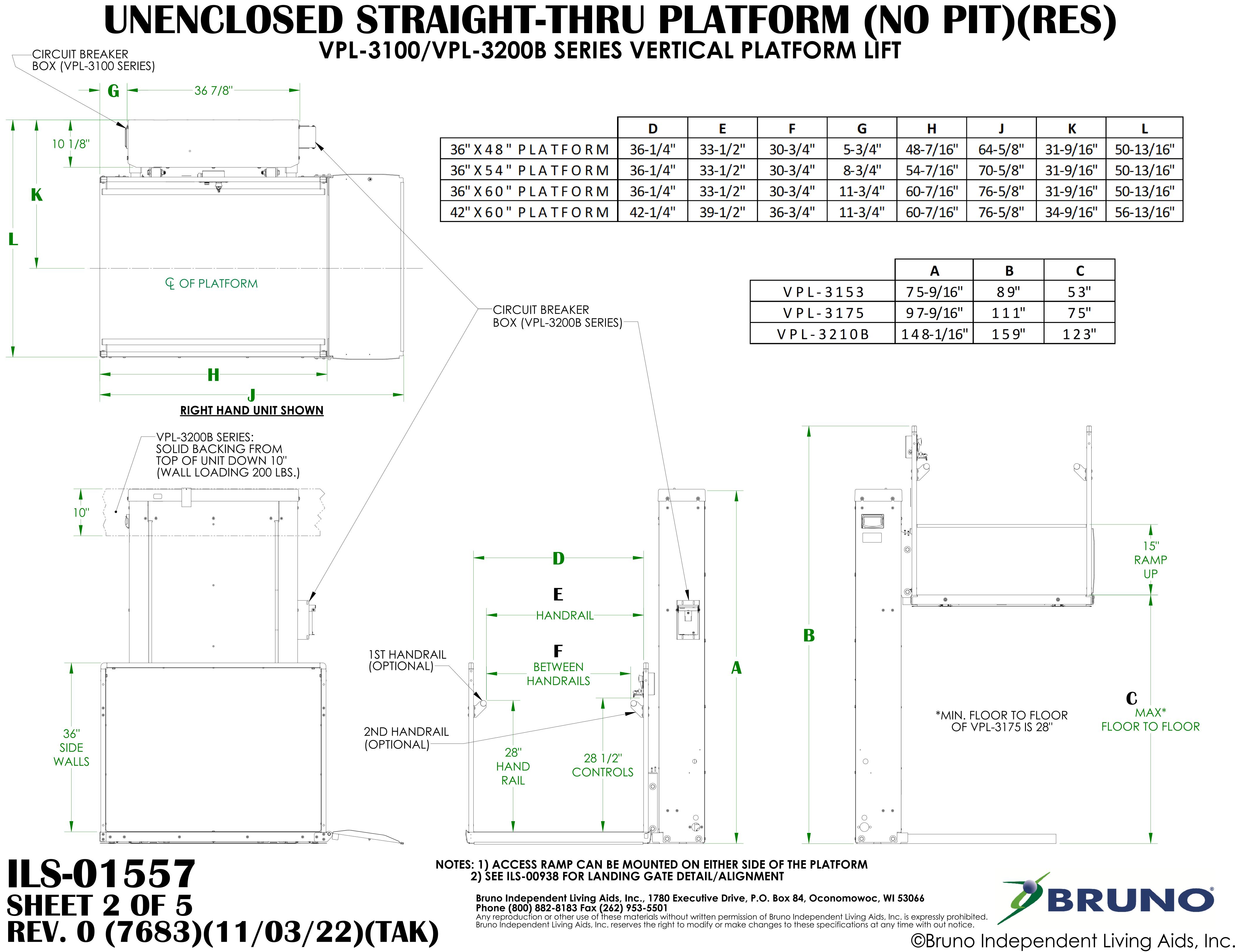
9 feet per minute maximum. 10 feet per minute maximum

> Bruno Independent Living Aids, Inc., 1780 Executive Drive, P.O. Box 84, Oconomowoc, WI 53066 Phone (800) 882-8183 Fax (262) 953-5501









E	F	G	Η	J	
33-1/2"	30-3/4"	5-3/4"	48-7/16"	64-5/8"	31
33-1/2"	30-3/4"	8-3/4"	54-7/16"	70-5/8"	31
33-1/2"	30-3/4"	11-3/4"	60-7/16"	76-5/8"	31
39-1/2"	36-3/4"	11-3/4"	60-7/16"	76-5/8"	34

	Α	В	
V P L - 3153	7 5-9/16"	8 9"	
V P L - 3175	9 7-9/16"	111"	
V P L - 3210B	148-1/16"	159"	

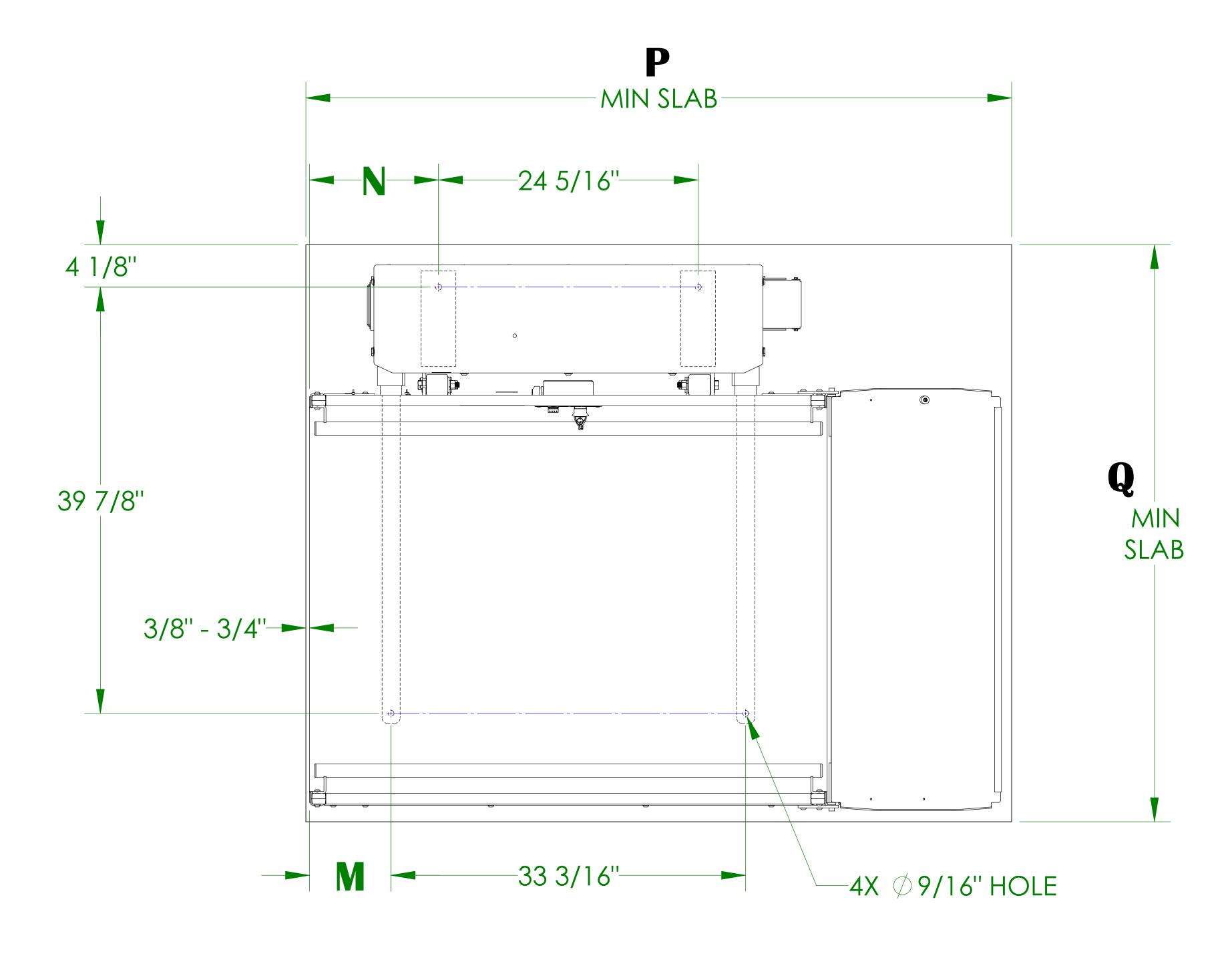
UNENCLOSED STRAIGHT-THRU PLATFORM (NO PIT)(RES) VPL-3100/VPL-3200B SERIES VERTICAL PLATFORM LIFT **ANCHOR POINT LOCATIONS/SLAB DETAIL**

<u>TECHNICAL SPECIFICATIONS *</u>

FLOOR ATTACHMENT: VPL MUST BE FASTENED TO CONCRETE SLAB USING FOUR (4) 1/2" (3/8" BOLT) X MINIMUM 2-1/2" LONG CONCRETE ANCHORS SUITABLE FOR THE ENVIRONMENT. FOLLOW SELECTED CONCRETE ANCHOR MANUFACTURERS GUIDELINES AND APPLICABLE CODES.

FLOOR REQUIREMENTS: 4" THICK 3500 PSI MINIMUM COMPRESSIVE STRENGTH, REINFORCED CONCRETE SLAB.

* For complete technical specifications please see



UNITS WITH STRAIGHT THROUGH PLATFORM

ILS-01557 SHEET 3 OF 5 REV. 0 (7683)(11/03/22)(TAK)

ILS-00834 "VPL-3100 Residential Vertical Platform Lift Technical Specification" ILS-00986 "VPL-3210B Residential Vertical Platform Lift Technical Specification"

	Μ	Ν	Ρ
36"X48" PLATFORM	7-5/8"	12-1/16"	66"
36"X54" PLATFORM	10-5/8"	15-1/16"	72"
36"X60"PLATFORM	13-5/8"	18-1/16"	78"
42"X60"PLATFORM	13-5/8"	18-1/16"	78"

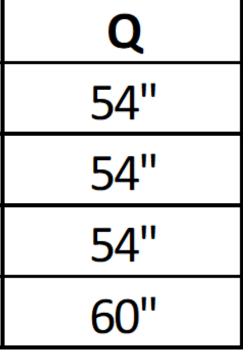
Bruno Independent Living Aids, Inc., 1780 Executive Drive, P.O. Box 84, Oconomowoc, WI 53066 Phone (800) 882-8183 Fax (262) 953-5501 Any reproduction or other use of these materials without written permission of Bruno Independent Living Aids, Inc. is expressly prohibited. Bruno Independent Living Aids, Inc. reserves the right to modify or make changes to these specifications at any time with out notice.

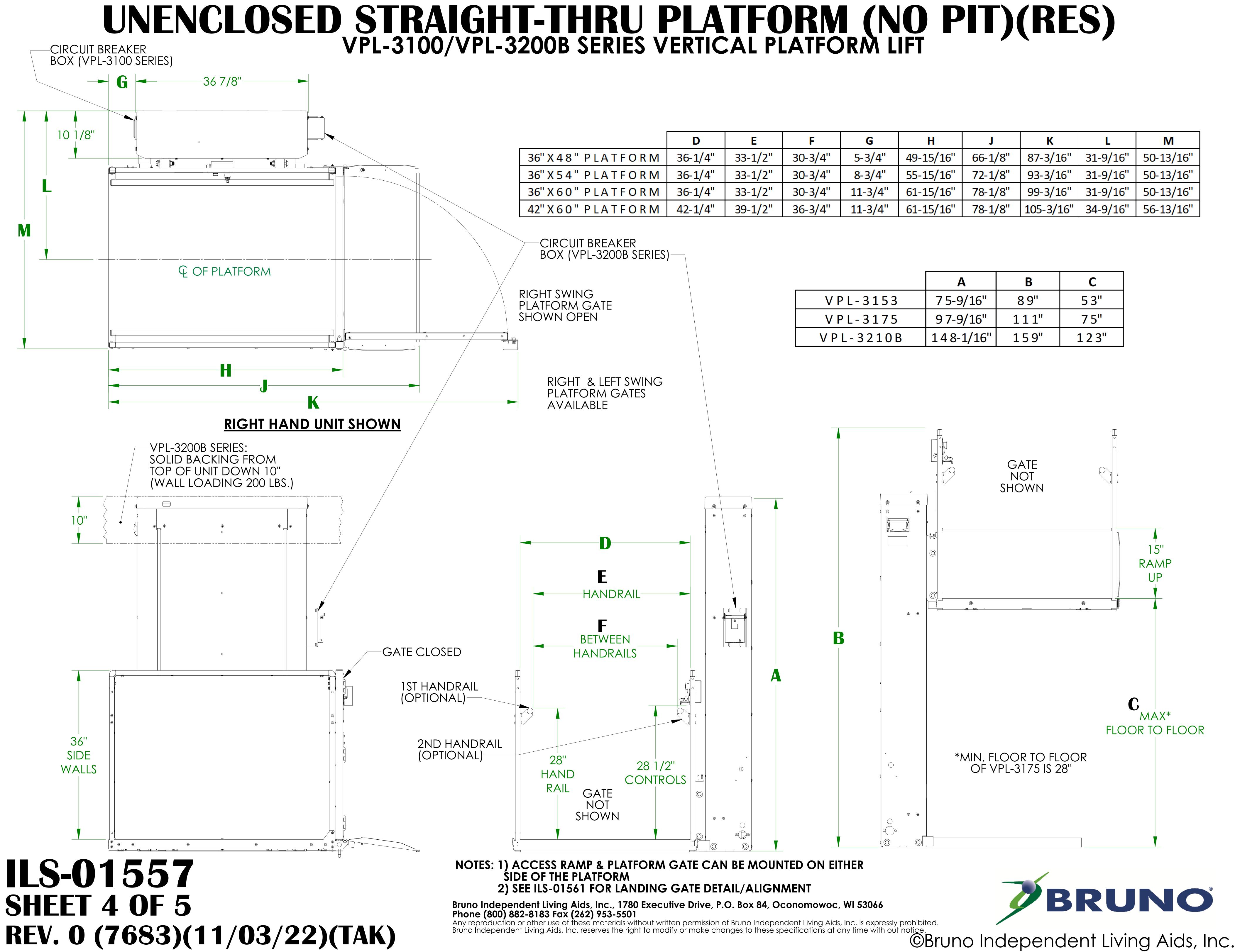




©Bruno Independent Living Aids, Inc.







)	E	F	G	н	J	К	L	Μ
L/4"	33-1/2"	30-3/4"	5-3/4"	49-15/16"	66-1/8"	87-3/16"	31-9/16"	50-13/16"
L/4"	33-1/2"	30-3/4"	<mark>8-3/4</mark> "	55-15/16"	72-1/8"	93-3/16"	31-9/16"	50-13/16"
L/4"	33-1/2"	30-3/4"	11-3/4"	61-15/16"	78-1/8"	99-3/16"	31-9/16"	50-13/16"
L/4"	39-1/2"	36-3/4"	11-3/4"	61-15/16"	78-1/8"	105-3/16"	34-9/16"	56-13/16"

	Α	В
V P L - 3153	7 5-9/16"	8 9"
V P L - 3175	9 7-9/16"	111"
V P L - 3210B	148-1/16"	159"

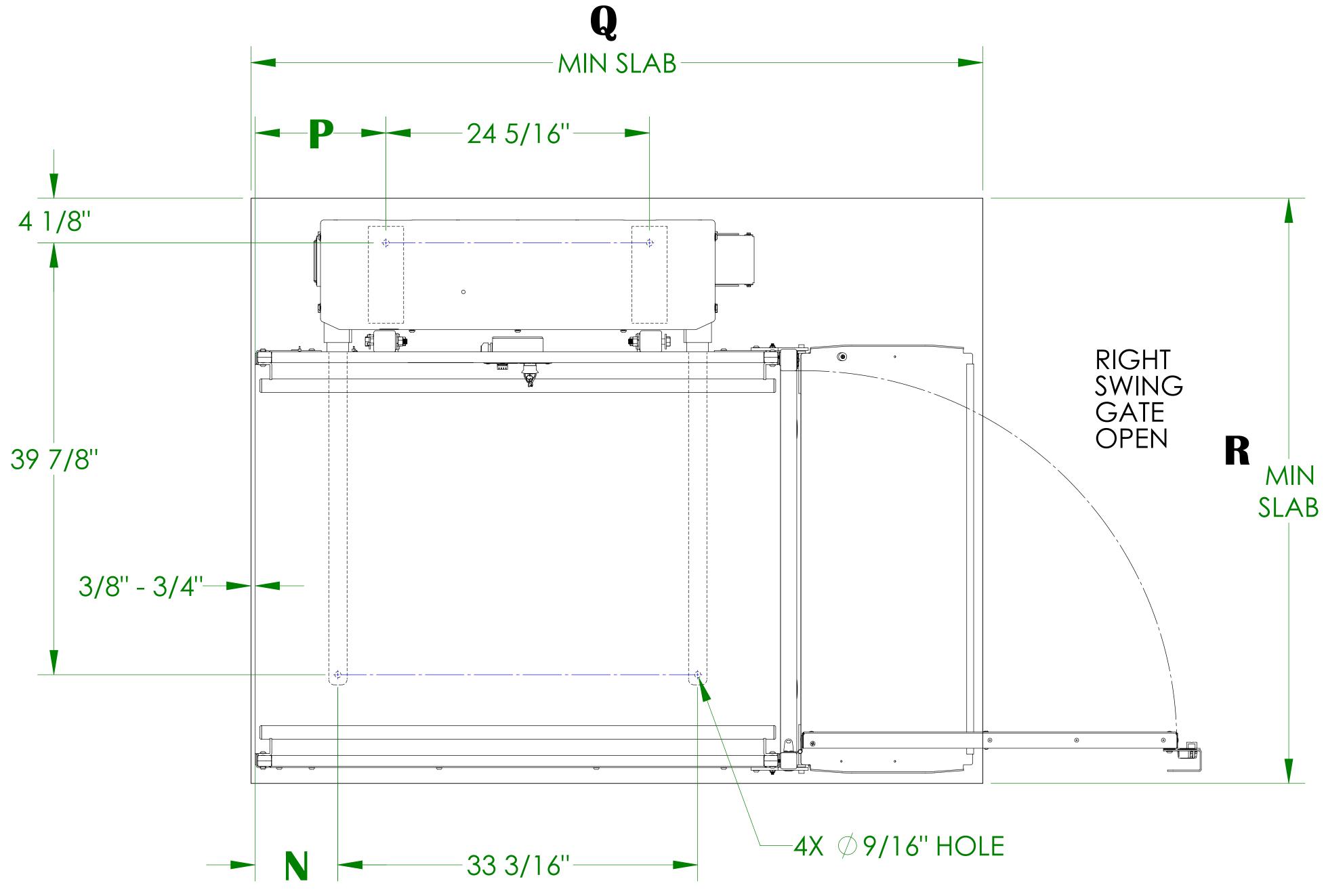
UNENCLOSED STRAIGHT-THRU PLATFORM (NO PIT)(RES) VPL-3100/VPL-3200B SERIES VERTICAL PLATFORM LIFT **ANCHOR POINT LOCATIONS/SLAB DETAIL**

TECHNICAL SPECIFICATIONS *

FLOOR ATTACHMENT: APPLICABLE CODES.

FLOOR REQUIREMENTS:

* For complete technical specifications please see



UNITS WITH STRAIGHT THROUGH PLATFORM WITH PLATFORM GATE

LS-01557**SHEET 5 OF 5** REV. 0 (7683)(11/03/22)(TAK)

VPL MUST BE FASTENED TO CONCRETE SLAB USING FOUR (4) 1/2" (3/8" BOLT) X MINIMUM 2-1/2" LONG CONCRETE ANCHORS SUITABLE FOR THE ENVIRONMENT. FOLLOW SELECTED CONCRETE ANCHOR MANUFACTURERS GUIDELINES AND

4" THICK 3500 PSI MINIMUM COMPRESSIVE STRENGTH, REINFORCED CONCRETE SLAB.

ILS-00834 "VPL-3100 Residential Vertical Platform Lift Technical Specification" ILS-00986 "VPL-3210B Residential Vertical Platform Lift Technical Specification"

	Ν	Ρ	Q	R
36"X48" PLATFORM	7-5/8"	12-1/16"	67-1/2"	54"
36"X54" PLATFORM	10-5/8"	15-1/16"	73-1/2"	54"
36"X60"PLATFORM	13-5/8"	18-1/16"	79-1/2"	54"
42"X60"PLATFORM	13-5/8"	18-1/16"	79-1/2"	60''

Bruno Independent Living Aids, Inc., 1780 Executive Drive, P.O. Box 84, Oconomowoc, WI 53066 Phone (800) 882-8183 Fax (262) 953-5501 Any reproduction or other use of these materials without written permission of Bruno Independent Living Aids, Inc. is expressly prohibited. Bruno Independent Living Aids, Inc. reserves the right to modify or make changes to these specifications at any time with out notice.



©Bruno Independent Living Aids, Inc.

